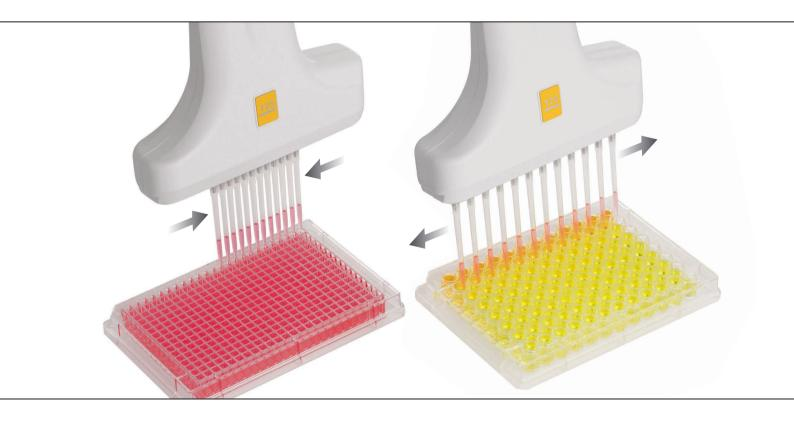
# **INTEGRA**



**VOYAGER II** Adjustable Tip Spacing Pipette
Are you moving samples between different labware formats?

# **VOYAGER II**

# Adjustable tip spacing pipettes

Moving multiple samples from one labware to another as individual transfers is both a tedious and an error prone task.

VOYAGER II pipettes feature motorized tip spacing, enabling parallel transfer of multiple samples between labware of different sizes and formats. The tip spacing can be changed by the simple push of a button, no manual adjustments or two handed operations are needed. This not only boosts your pipetting productivity, but also reduces the risk of developing repetitive strain injuries (RSI).

The VOYAGER II adjustable tip spacing pipettes are available in 4, 6, 8 and 12 channel versions and expand anywhere from 4.5 mm to 33 mm. This provides access to a wide range of labware formats such as microplates, tube racks or gel chambers. The VOYAGER II pipette is the ideal companion for a wide variety of Genomic, Proteomic and Cell Culture applications!



# **Applications**

## VOYAGER II Pipette tip spacing and examples of compatible labware

			384 well plate	96 wells 9 mm well to well	48 wells	24 wells	12 wells
Model	Volume	Spacing (min to max)					
4 channel	300 μΙ, 1250 μΙ	9 - 33 mm		1	1	✓	✓
6 channel	300 μl, 1250 μl	9 - 19.8 mm		✓	✓	✓	
8 channel	300 μΙ, 1250 μΙ	9 - 14 mm		✓	✓		
8 channel	12.5 µl, 50 µl, 125 µl	4.5 - 14 mm	✓	✓	✓		
12 channel	12.5 μΙ, 50 μΙ, 125 μΙ	4.5 - 9 mm	✓	✓			
			Agarose gels		Microcentrifuge tube racks	Test tube racks Culture tubes	Large sample tubes and racks

Typical applications:



Gel loading



Plate reformatting



Access to tube racks



Cell plating

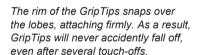
## Save hours of pipetting

Instead of going back and forth with a single channel pipette between different labware, the VOYAGER II allows you to transfer multiple samples at once. This increases pipetting productivity significantly, while also reducing pipetting errors, as the number of transfers is minimized.

Transferring samples from 1.5 ml microcentrifuge tubes to a 96 well plate using a VOYAGER II multichannel pipette is **8 times faster** compared to a single channel pipette.









A shoulder provides a positive stop to prevent over-tightening of the tip.
The pipette tip cannot be advanced beyond the positive stop ensuring all tips are at the same height, thus increasing the precision when touching off.
That means, the tip is either on or off, but nothing in between. Hammering the pipette into the tips to make sure they attach correctly is no longer required.

#### Intuitive user interface

Same as all INTEGRA electronic pipettes, VOYAGER II pipettes feature a color screen and proven touch wheel user interface for quick and comprehensive menu navigation. Simply by moving a finger over the touch wheel, menus and settings can be accessed.

A choice of ten predefined pipetting modes provides users with convenient solutions for the most common liquid handling tasks. Standard pipetting routines, such as repeat dispensing, can be executed with minimal set up time. For more elaborate pipetting routines, up to 40 personalized custom programs can be created and saved.



## GripTips snap on

Do your pipette tips ever loosen, leak or fall off? This is a common issue in laboratories, caused by the use of universal pipette tips. Such tips require "hammering on" which stretches the shape of the pipette tip. The tip will start moving back to its original shape and away from the tip cone. This can cause leaking, misaligned tips and even pipette tips that completely fall off the pipette!

This will never happen with any VOYAGER II electronic pipette / GripTip combination. Featuring a low attachment and ejection force, GripTips effortlessly snap onto the tip fittings. This means GripTips are always firmly attached and perfectly aligned, regardless of how many side well touch offs are performed. You no longer have to hammer your pipette tips on or worry about pipette tips falling off!



# Ordering information

Instrument	Channels	Volume range	Part No.
VOYAGER II	Four	10 - 300 µl	4743
Adjustable tip spacing pipettes		50 - 1250 μl	4744
, , , , , , , , , , , , , , , , , , , ,	Six	10 - 300 µl	4763
		50 - 1250 μl	4764
	Eight	0.5 - 12.5 µl	4721
	•	2 - 50 µl	4726
8		5 - 125 μl	4722
in the		10 - 300 µl	4723
		50 - 1250 μl	4724
	Twelve	0.5 - 12.5 µl	4731
		2 - 50 µl	4736
		5 - 125 µl	4732

Instruments do not include a power supply. Choose your desired charging option below.

Charging options	Part No.
Linear stand	
(Holds up to 4 charging stations, mains adapter and charging stations sold separate)	3215
Mains adapter, for use with linear stand	3216
Charging station for linear stand (incl. one station and one connection cable)	3217
Charging / communication station for linear stand	
(incl. one station and one connection cable)	3218
Mains adapter for electronic pipette	4200
Single pipette charging stand, incl. mains adapter	4210
Charging / communication stand, incl. mains adapter	4211
Carousel charging stand for 4 pipettes, incl. mains adapter	4215

Accessories	Part No.
Pipette Li-ion battery	4205
Bluetooth module for VIAFLO II / VOYAGER II pipettes	4221

GripTips for use with INTEGRA pipettes		Part No.	Part No.	Part No.
Size	Description	Sterile Filter	Sterile	Non-Sterile
12.5 µl LONG	5 Racks of 384 GripTips	4405	4404	4403
12.5 µl	5 Racks of 384 GripTips	4415	4414	4413
50 / 125 µl	5 Racks of 384 GripTips	4425	4424	4423
300 µl	5 Racks of 96 GripTips	4435	4434	4433
1250 µl	5 Racks of 96 GripTips	4443	4444	4443

Bulk GripTips Size	Description	Part No. Non-Sterile
12.5 µl LONG	1 Bag of 1000 GripTips	4401
12.5 µl	1 Bag of 1000 GripTips	4411
50 / 125 µl	1 Bag of 1000 GripTips	4421
300 µl	1 Bag of 1000 GripTips	4431
1250 µl	1 Bag of 500 GripTips	4441

GripTip GREEN CHOICE Inserts		Part No.	Part No.
Size	Description	Pre-Sterilized	Non-Sterile
12.5 µl LONG	5 Inserts of 384 GripTips	4406	4402
12.5 µl	5 Inserts of 384 GripTips	4416	4412
50 / 125 µl	5 Inserts of 384 GripTips	4426	4422
300 µl	5 Inserts of 96 GripTips	4436	4432
1250 µl	5 Inserts of 96 GripTips	4446	4442

### **Charging options**

Pipettes can be charged directly with the pipette mains adapter (4200).

The single pipette charging stand (4210) and the carousel charging stand (4215) offer space saving charging options. The charging / communication stand (4211) additionally enables the communication of a pipette with a PC and VIALINK, a pipette management software from INTEGRA.



4210 / 4211

4215

The linear stand (3215) accommodates all types of INTEGRA pipettes.

It can be easily converted into a charging stand, by equipping up to four charging stations (3217) and a mains adapter (3216).


Alternatively, a charging / communication station (3218) can be equipped to enable the communication of a pipette with a PC and VIALINK.



## Reagent reservoirs

Disposable reservoir inserts designed to save you money and space! Available in 10 ml, 25 ml and 100 ml configurations.





**INTEGRA Biosciences AG** 

7205 Zizers, Switzerland +41 81 286 95 30 +41 81 286 95 33

info@integra-biosciences.com

INTEGRA Biosciences Corp.

Hudson, NH 03051, USA +1 603 578 5800

+1 603 577 5529 info-us@integra-biosciences.com INTEGRA Biosciences Ltd. Egham, Surrey TW20 9EY, UK

info-uk@integra-biosciences.com



